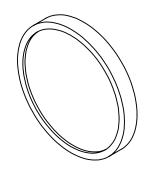
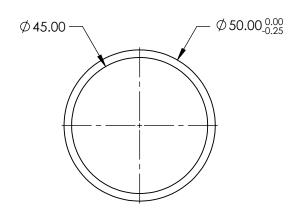
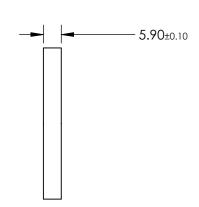
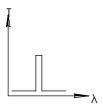
FOR INFORMATION ONLY: DO NOT MANUFACTURE PARTS TO THIS DRAWING









BANDPASS FILTER

	VALUE
OPTICAL DENSITY	≥4.0
CENTER WAVELENGTH (CWL)	900 +10.0/-0.0 nm
FULL WIDTH HALF MAX (FWHM)	40 ±8 nm
MINIMUM TRANSMISSION	>50 %
BLOCKING	200 - Far IR
SURFACE QUALITY	80-50
CONSTRUCTION	MOUNTED IN BLACK ANODIZED RING
COATING TYPE	TRADITIONAL COATED

SPECIFICATIONS SUBJECT TO CHANGE WITHOUT NOTICE DIMENSIONS ARE FOR REFERENCE ONLY



_					
	THIRD ANGLE PROJECTION	\rightarrow	TITLE	Ø50mm, 900nm x 40nm, MOUNTED BANDPASS FILTER	
	ALL DIMS IN	mm	DWG NO	67925	SHEET 1 OF 1