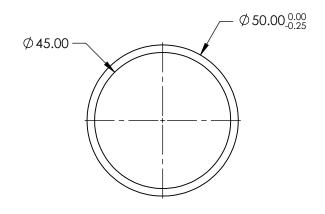


## FOR INFORMATION ONLY: DO NOT MANUFACTURE PARTS TO THIS DRAWING









**BANDPASS FILTER** 

	VALUE	
OPTICAL DENSITY	≥4.0	
CENTER WAVELENGTH (CWL)	232 +3.0/-0.0 nm	
FULL WIDTH HALF MAX (FWHM)	10 ±2 nm	
MINIMUM TRANSMISSION	>15 %	
BLOCKING	200 - 10000nm	
SURFACE QUALITY	80-50	
CONSTRUCTION	MOUNTED IN BLACK ANODIZED RING	
COATING TYPE	TRADITIONAL COATED	

SPECIFICATIONS SUBJECT TO CHANGE WITHOUT NOTICE DIMENSIONS ARE FOR REFERENCE ONLY

THIRD ANGLE PROJECTION	$\phi$	TITLE	Ø50mm, 232nm x 10nm, MOUNTED BANDPASS FILTER	
ALL DIMS IN	mm	DWG NO	67871	SHEET 1 OF 1