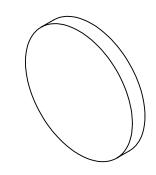
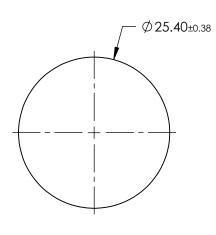
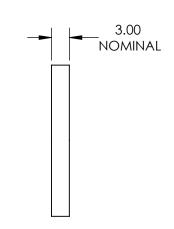
## FOR INFORMATION ONLY: DO NOT MANUFACTURE PARTS TO THIS DRAWING







T A	
	λ

LONGPASS FILTER

SPECIFICATIONS SUBJECT TO CHANGE WITHOUT NOTICE
DIMENSIONS ARE FOR REFERENCE ONLY

REV. 001	\$1	\$2	
SHAPE	PLANO	PLANO	
SPECTRAL TRANSMITTANCE † <sub>ip</sub> (%)	93	93	
PASSBAND LIMIT 1 λ <sub>p1</sub> (nm)	640	640	
CUT-OFF POSITION $\lambda_c$ (nm)	570±6	570±6	
STOPBAND LIMIT λ <sub>s</sub> (nm)	500	500	
WAVELENGTH	VIS	VIS	
BEVEL	PROTECTIVE AS NEEDED	PROTECTIVE AS NEEDED	

			Edmund Opti		
THIRD ANGLE PROJECTION		TITLE	Ø25.4mm, SCHOTT OG-570 LONGPASS FILTER		
	ALL DIMS IN	mm	DWG NO	46061	SHEET 1 OF 1