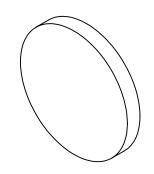
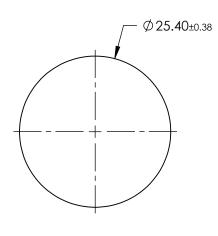
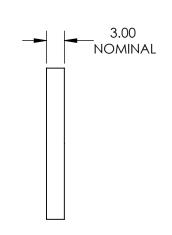
FOR INFORMATION ONLY: DO NOT MANUFACTURE PARTS TO THIS DRAWING







T		
		Σλ

LONGPASS FILTER

SPECIF	ICATIONS SUBJECT TO CHANGE WITHOUT NOTICE
DIMEN	SIONS ARE FOR REFERENCE ONLY

REV. 001	S 1	\$2	
SHAPE	PLANO	PLANO	
SPECTRAL TRANSMITTANCE † _{ip} (%)	93	93	
PASSBAND LIMIT 1 λ _{p1} (nm)	580	580	
CUT-OFF POSITION λ_c (nm)	515±6	515±6	
STOPBAND LIMIT λ _s (nm)	440	440	
WAVELENGTH	VIS	VIS	
BEVEL	PROTECTIVE AS NEEDED	PROTECTIVE AS NEEDED	

		e	Edmund Optic	S®
THIRD ANGLE _ PROJECTION		TITLE	Ø25.4mm, SCHOTT OG-515 LONGPASS	FILTER
ALL DIMS IN	mm	DWG NO	45069	SHEET 1 OF 1